

# **ATTACHMENTS**

# Taupo Airport Authority Committee Meeting

26 June 2017

## **Table of Contents**

3.1	Taupo Airport	Taupo Airport Authority Committee Meeting - 1 May 2017							
	Attachment 1	Taupo Airport Authority Committee Meeting Minutes - 1 May 2017	3						
4.1	Assignment of Lease Site 25B								
	Attachment 1	Letter from Venture 25 re Assignment of Lease [A1977239]	7						
4.2	Request to Extend Lease Site 26 Hangar Area								
	Attachment 1	Drawing of Site 26 Building Extension [A1977229]	8						
4.3	General Manag	General Manager's Operations Report							
	Attachment 1	General Manager's Operations Report - June 2017	9						
4.4	Health and Saf	Health and Safety Update							
	Attachment 1	TAA Risk Register for May 2017 [A1981064]	14						
4.5	Financial Repo	rt - May 2017							
	Attachment 1	Profit & Loss - May 2017	17						
	Attachment 2	Profit & Loss by Month - May 2017	18						
	Attachment 3	Balance Sheet	19						

Taupo Airport Authority Committee Meeting Minutes

1 May 2017

# TAUPŌ DISTRICT COUNCIL MINUTES OF THE TAUPŌ AIRPORT AUTHORITY COMMITTEE MEETING HELD AT THE TAUPŌ AIRPORT, ANZAC MEMORIAL DRIVE, TAUPŌ ON MONDAY, 1 MAY 2017 AT 11.00AM

PRESENT: Mr Chris Johnston [in the Chair], Mr John Funnell, Ms Kathy Guy, Cr Rosanne

Jollands.

IN ATTENDANCE: Group Manager Business and Technology, General Manager Taupō Airport,

Airport Operations Manager, Financial Accountant, Democracy & Community

Engagement Manager.

MEDIA AND PUBLIC: Ni

#### 1 APOLOGIES

#### TAA201705/01 RESOLUTION

Moved: Cr Rosanne Jollands Seconded: Mr John Funnell

That the apologies received from Mayor David Trewavas and Cr Christine Rankin be accepted.

CARRIED

Nil

#### 2 CONFLICTS OF INTEREST

Nil

#### 3 CONFIRMATION OF MINUTES

#### 3.1 TAUPO AIRPORT AUTHORITY COMMITTEE MEETING - 13 MARCH 2017

In answer to a members question, the General Manager advised that all tenants had indicated that they wished to renew their leases and that market valuations were being obtained.

#### TAA201705/02 RESOLUTION

Moved: Ms Kathy Guy Seconded: Mr John Funnell

That the minutes of the Taupo Airport Authority Committee meeting held on Monday 13 March 2017 be confirmed as a true and correct record.

CARRIED

#### 4 REPORTS

#### 4.1 APPROVAL TO FUND INTERIM BAGGAGE HANDLING AREA

The Group Manager Business & Technology tabled a map, which outlined the proposed site of the interim baggage handling area [A1943736].

The following points were noted:

- The current baggage area was costing \$1200 per month to rent.
- The new proposed building could be easily removed if the terminal was to be extended in future.

Page 1

Taupo Airport Authority Committee Meeting Minutes

1 May 2017

- There would be an opportunity to gain revenue through advertising in the new building
- The new building would not be lined.

There was concern that the request for \$80,000 of unbudgeted expenditure was excessive and hoped that the full amount would not be required. Members requested that the quotes, once received, be emailed to them.

#### TAA201705/03 RESOLUTION

Moved: Ms Kathy Guy Seconded: Mr Chris Johnston

That the Taupo Airport Authority Committee approves unbudgeted expenditure of a maximum of \$80,000 [plus GST] for the purpose of the construction of an interim baggage handling area.

CARRIED

#### 4.2 GENERAL MANAGER'S REPORT

The General Manager - Taupō Airport spoke to his report and made the following comments:

- Passenger numbers were good.
- RAL were hoping to attract an extra 140,000 people and if 20% of those came through the airport that would require two extra flights per day.
- The Air NZ property team were happy with the how the airport was running.
- Landing fees for the Q300 was \$250, therefore increase in passenger numbers did not necessarily
  equate to increased income.
- CAA has removed the charges for audits and inspection which would mean a \$3000 saving.
- Health and safety airside, comes under the Civil Aviation Rules of which the CAA administers the act for Work Safe. Its compliance to the with aviation rules to come to the H&S meeting.
- The painted lines in the carpark area had been beneficial.
- The apron extension had started and was due to be completed in June. This included painting of the zone areas.

#### TAA201705/04 RESOLUTION

Moved: Mr John Funnell Seconded: Ms Kathy Guy

That the Taupo Airport Authority Committee receives the General Manager's report.

CARRIED

#### 4.3 HEALTH AND SAFETY

The General Manager – Taupō Airport advised that the Risk Register applied to landside and the terminal and not airside. There was discussion regarding the fence between the terminal and the runway in terms of correct height. The Group Manager Business & Technology undertook to follow up on this.

#### TAA201705/05 RESOLUTION

Moved: Ms Kathy Guy Seconded: Mr Chris Johnston

That the Taupo Airport Authority Committee receives the information relating to health and safety

CARRIED

Page 2

1 May 2017

#### 4.4 FINANCIAL REPORT - MARCH 2017

The Financial Accountant made noted the following in respect to the Financial Report:

- Landing fees had dropped in February due to the wet weather.
- The expenses under equipment hire related to the baggage area.
- The interim baggage area would be funded from Airport reserves and also communicated to the Crown

The Group Manager Business & Technology advised that staff would investigate the Infrastructure Fund to see if government funding could be secured.

#### TAA201705/06 RESOLUTION

Moved: Cr Rosanne Jollands Seconded: Ms Kathy Guy

That the Taupo Airport Authority Committee receives the March 2017 Financial report.

CARRIED

#### 5 CONFIDENTIAL BUSINESS

#### TAA201705/07 RESOLUTION

Moved: Cr Rosanne Jollands Seconded: Ms Kathy Guy

#### RESOLUTION TO EXCLUDE THE PUBLIC

I move that the public be excluded from the following parts of the proceedings of this meeting.

The general subject of each matter to be considered while the public is excluded, the reason for passing this resolution in relation to each matter, and the specific grounds under section 48[1] of the local government official information and meetings act 1987 for the passing of this resolution are as follows:

General subject of each matter to be considered	Reason for passing this resolution in relation to each matter	Ground(s) under Section 48(1) for the passing of this resolution
Agenda Item No: 5.1 Confirmation of Confidential Portion of Taupo Airport Authority Committee Minutes - 13 March 2017	Section 6(a) - the making available of the information would be likely to prejudice the maintenance of the law, including the prevention, investigation, and detection of offences, and the right to a fair trial	Section 48(1)(a)(i)- the public conduct of the relevant part of the proceedings of the meeting would be likely to result in the disclosure of information for which good reason for withholding would exist under section 6
Agenda Item No: 5.2 Receipt of Unconfirmed Minutes of the Taupo Airport Operational & Safety Committee - 22 March 2017	Section 7(2)(d) - the withholding of the information is necessary to avoid prejudice to measures protecting the health or safety of members of the public	Section 48(1)(a)(i)- the public conduct of the relevant part of the proceedings of the meeting would be likely to result in the disclosure of information for which good reason for withholding would exist under section 7

CARRIED

Page 3

Page 4

Taupo Airport Authority Committee Meeting Minutes	1 May 2017
The Meeting closed at 11.59am.	
The minutes of this meeting were confirmed at the Taupo Airport Authority Committe on 26 June 2017.	e Meeting held
CHAIRPERSON	



PO Box 1824 25 Anzac Memoriał Drive J Taupo 3378 J NZ P 07 377 3220 M 0274 465 867 E shop@venture25.co.nz W www.venture25.co.nz

Mike Groome Airport Manager Taupo Airport Authority RD2 Taupo 3378

Email: admin@taupoairport.co.nz

Dear Mike

#### RE: Deed of Ground Lease - Taupo Airport - Site 25B

Further to our telephone conversations I would like to request that SkydiveZone Ltd is able to transfer the Deed of Ground Lease, Taupo Airport, Site 25B to Grant Ellery.

I have been contacted by Grant and Francis Ellery with regard to the site and we have entered into an agreement pursuant to the granting of the Transfer of the Deed of Ground Lease by Taupo Airport Authority.

He has stated his use of the premises on the site would be as follows:

- Office and depot use
- Microlight aircraft flight training base
- Microlight aircraft inspection authority base.
- Accomodation/pilot lounge
- Commercial Office Space Rental
- Storage

Grant currently still has his retail business (Marine Retail) running, and has indicated in our discussions that he would possibly be utilising part of the space for this also.

The accommodation included above is in the nature of Training and Pilot amenities only. Mr Ellery has received a copy of the current lease and to the best of my knowledge he fully understands the terms within.


Grant has signed an Agreement for Sale and Purchase that clearly states the premises are being purchased for commercial use, and to this end I am happy to request this transfer of lease.

Please advise if there is any more information you require from me, and what the next steps are for this to go ahead.

Yours sincerely

Kate Wills

Venture 25 Ltd



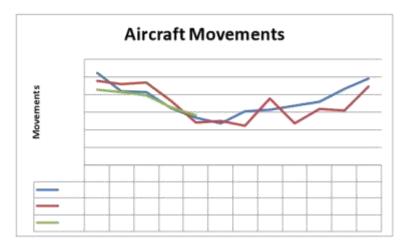
TO: TAUPŌ AIRPORT AUTHORITY COMMITTEE

FROM Taupö Airport Manager

SUBJECT: General Manager's Report – June 2017

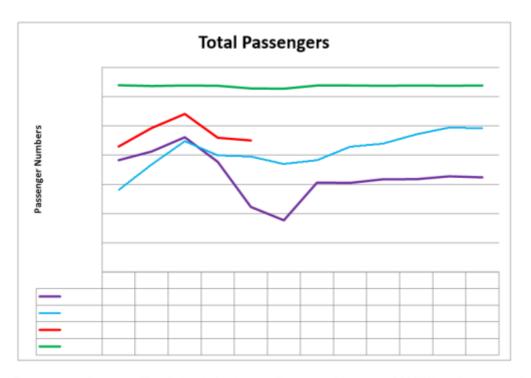
#### Operational

Landing activity	Monthly operated May 2017	Monthly operated May 2016	Cumulative Year 2017	Cumulative Year 2016
Scheduled flights	256	240	1234	1222
Non-scheduled charters	2	0	16	38
General Aviation - Helicopter	414	318	2238	2122
- Parachute	420	518	3472	4424
- Private	728	432	4466	4328
- Military	0	2	22	6
Total movements	1406	1192	9246	10018
Note: Helicopter movements are included in General Aviation movements.				



Aircraft movements are tracking similar to last year.

Passenger Activity	Month May 2017	Monthly Load Factor	Month May 2016	Cumulative Year 2017	Cumulative Load Factor 2017	Cumulative Year 2016
Scheduled flights	256		240	1234		1222
Air New Zealand	3728	63%	3433	20411	68.5%	15610
Sounds Air	773	66%	663	2238	62%	2122
Total passengers	4501	Ī	4096	22649		17732



Passenger numbers are still well ahead of last year with an overall increase of 30.75% on the same period. The month of May saw a slight decrease to 63% in Air New Zealand loadings however this is due to a season decrease as seen by the graph above.

#### **Operations Report**

#### Southern Apron

Work commenced in late April is now completed as scheduled on the southern apron extension. A total of 2500sqm concrete surface has been added to the existing seal which has eased traffic congestion as there is a larger area for aircraft to manoeuvre safely. Painting of taxiway lines and helipads on the new surface may also be done.

#### Terminal Fence

The terminal airside fence has been raised by 100mm to meet CAA Part 139 Rule which will improve security and safety. This was an easy fix by lifting the top rail to the required height and was completed in one day.

#### RPAS [Drone] App

We are currently in the process of creating a drone app which will map a 4km radius around aerodromes in the Taupō area. This information will provide the drone operator contact details when an operator is seeking approval to fly their drone in the Taupō area. Taupō is unique as it has multiple aerodromes, including the lake surface, all within close proximity [see aerial map images below for details]. Due to an increase in drone use, it is paramount that we work closely with drone users to ensure safe airspace for all aviation operators.

#### Turangi Airfield

TAA carry out monthly aerodrome inspections on the Turangi Airfield. On a previous inspection it was noted that trees on the northern approach were an obstruction. DOC was contacted and the trees subsequently removed.

#### **Ground Maintenance**

Vegetation control is now evident on Anzac Memorial Drive and the process of tidying up both thresholds is underway.

#### Security

The security gate next to Helicopter Services is a manual gate and is often left open. A suggestion from the Operations & Safety Committee was to automate the gate for improved security. Discussions are underway with the electrician to come up with the best option.

#### Airways

Airways technicians have been rewiring all runway edge lights as part of ongoing airfield maintenance.

#### Baggage Claim

The contract to build a new baggage claim shed has been awarded to KiwiSpan Ltd. Building will start as soon as all required council permits have been granted. We will relocate the baggage claim area to keep continuity while construction is in progress.

#### Taupō Airport Master Plan

Internal work is being carried out on this project with assistance from council staff. Well-regarded aviation consultants firm AirBiz have been engaged and will complete a benchmarking and comparisons review of Taupŏ Airport passenger numbers [including forecasted passenger numbers], flight times and, flight frequencies. Part of this process will also look at leakage of passengers from Taupŏ to other airports.

#### Lease Sites

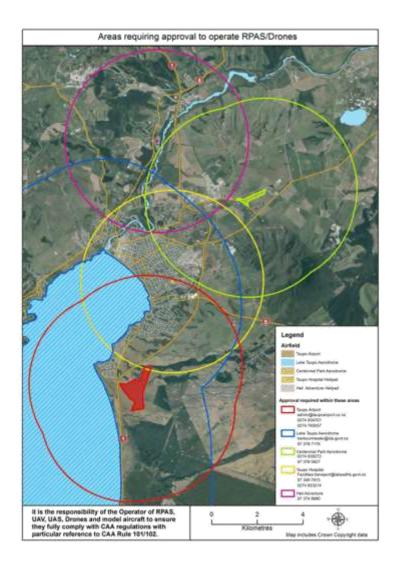
An enquiry from fixed wing and helicopter operators regarding potential lease sites on the airport grounds has been received. Details have been forwarded to the relevant TDC officer responsible for managing the land along the new road in the helicopter zone.

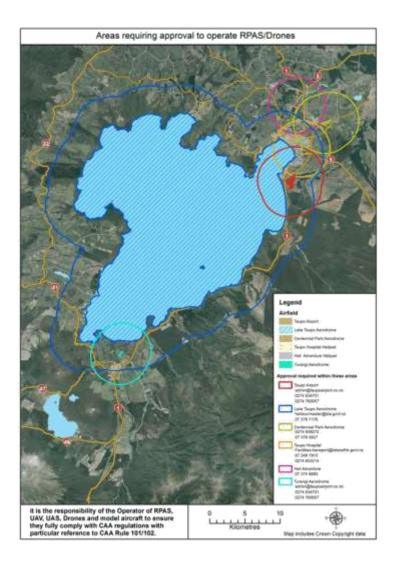
To alleviate the immediate demand for lease sites, consideration needs to be given to revisiting the area on the southern side of ANZAC Memorial Drive as this has already been surveyed and could accommodate five new lease sites. There are prospective tenants available to lease all sites.

#### Safety Management Systems

The GAP analysis to check whether we are compliant [or not] with regards to Safety Management System CAA Rule Part 100 is progressing steadily. It is anticipated that the airport's implementation plan will be submitted to the CAA by the end of 2017, which is well before the required date of 30 June 2018. Full compliance must be met by 30 June 2021.

Mike Groome General Manager – Taupŏ Airport Authority





#### Taupo Airport Operational Terminal Risk Register and Action Plan Overview

Terminal

Future Review date: 1st May 2017

Ref No	Hazards	Identified Risks	Analy	ysis & Ev	valuation					Existing cont described evaluated	&	Further Act	ions	
	Hazard Description [any condition, object or circumstance which could induce an accident]	Risk Description List the EVENT and the EFFECT(s) in the form of Risk Statements(s) below. For example, "There is a risk that [INSERT EVENT] will	Consequence (1, 2, 3, 4, or 5 - see Sheet 1)	Likelihood (A, B, C, D or E - see Sheet	Risk level M. H or VH - see Sheet 1	Last Review Date	Next Review Date (sooner if required)	Eliminate, Minimise, Isolate E- M - I	Action Date	Action Taken to Manage this Risk.	Accept Risk (Yes or No)	What we will do to reduce this risk	Assigned To	Future Risk Level Target (L, M, H or VH - see Sheet 1
		[INSERT IMPACT] in/to/on	1)	=	F						No	Opportunities for improvement		±*
		Operational Risk Analysis												
T1	Terminal internal doors difficult to open due size and weight	Doors could swing back and injure a person	3	D	Medium (M)	30/05/2016	30/05/2018	M.	30/05/2017	Latch doors open using locking mechanism and door wedges	Y	In the future install automatic doors	MG/KG	L
T2	Terminal internal door facing the apron.	Locking mechanism could be a trip hazard if not in use.	3	D	Medium (M)	30/05/2017	30/05/2018	E/M	30/05/2017	Terminal door must be latched when in use	Y	Door strips installed, prevent door from opening inward into the terminal eliminating trip hazard	MG/KG	L
T2	Kerbing adjacent to terminal doors	A slip or fall could occur causing injury to the recipient.	3	D	Medium (M)	30/05/2017	30/05/2018	M.	30/05/2017	A metal plate placed over kerbing to omit risk	Y	Future planning includes a pedestrian crossing	MG/KG	L
Т3	Terminal car park congestion	Vehicles or persons being hit	4	С	High (H)	30/05/2017	30/05/2018	E/M	30/05/2017	Eliminate or minimise by reduced	Y	Redesign the carpark and	MG/KG	L

										speed, airport signage, lighting etc		continue to monitor		
T4	Aircraft noise / propeller wash	Can catch persons unaware and may be frightening to some people	2	A	High (H)	30/05/2017	30/05/2018	1/M	30/05/2017	Isolate by building/ airport design, minimise by SOP's, training, warning signage	Y	Continue to monitor	MG/KG	L
T5	Terminal pavement uneven	A slip or fall could occur causing injury to the recipient	3	С	High (H)	30/05/2017	30/05/2018	I/E	30/05/2017	Uneven surfaces marked	Y	Remedial works completed	MG/KG	L
T6	Disabled car park	Being hit by moving objects	3	Е	·M	30/05/2017	30/05/2018	M.	30/05/2017	Parking space has been relocated to terminal side of the road, with works on pavement to remove curb.	Y	Continue to monitor	MG/KG	L
17	Terminal roofing contains asbestos	Exposure can be detrimental to health	4	С	High (H)	30/05/2017	30/05/2018	M.	30/05/2017	Brief contractors that may come into contact with terminal roof	Υ	Continue to monitor.	MG/KG	L
T8	Sharp objects disposed of unsafely	Contract staff could come into contact with object causing harm	4	С	н	30/05/2017	30/05/2018	E.	30/05/2017	Installed safe disposal units in terminal toilets	Y	Signage displayed	MG/KG	L
Т9	Uneven ground in public viewing area	A slip or fall could occur causing injury to the recipient	3	С	High (H)	30/05/2017	30/05/2018	E/M	30/05/2017	Consult contractor to fill in and compact uneven surfaces. Works completed 12/10/2015.	Y	Continue to monitor	KG	L

T10	Congested baggage area	Congestion is causing equipment and persons to spill onto road way with the potential for persons to come into contact with moving vehicles resulting in injury	4	С	High (H)	30/05/2017	30/05/2018	1/M	30/05/2017	Area coned. Road markings. Trees to be removed to create more space. Trees removed 26/05/2016. Temporary structure and signage erected. 01/06/2016	Y	Isolate by building/ airport design, Install barriers and signage	MG/KG	L
T11	Terminal pavement brick loose	A slip or fall could occur causing injury to the recipient	3	С	н	30/05/2017	30/05/2018	E	30/05/2017	Brick coned. Continue to monito	Υ	Contacted TR Construction 9/06/2016. Restored 11/06/2016.	KL.	L
T12	Baggage area floor uneven	A slip or fall could occur causing injury to the recipient	3	С	н	30/05/2017	30/05/2018	m	30/05/2017	Uneven surfaces marked. Signage to be installed. Signage installed 15/07/2016	Υ	Investigate more permanent solutions. Edging to be constructed by Rob Jennings. Constructed and completed by Oct 2016	KL	L
T13	Public viewing fence too low - not compliant with CAA rules.	Potential for public to climb or jump over fence	4	D	н	30/05/2017	30/05/2018	E	30/05/2017	Monitor public around the fence area	Υ	Raise the top of the fence by 100mm. Works in progress 31/05/2017. Install signage. Works completed 02/06/2017.	MG/KG	Ĺ
				KEY	VH									
				-	H									
				-	М			-						
								L	L					

### Statement of Financial Performance for the period ending 21 May 2017

Internation		YTD Actual 31/05/17	YTD Budget 31/05/17	YTD Variance	Full Year Budget (as per SOI) 30/06/17	Full Year Forecast 38/06/17
Lending charges - Durk   4.356	frentee		\$	3	s	
Luchding charges - Centeria Avistón Luchding charges - Centeria 2,175 2,000 175 2,000 2,500 Acrosal Parking 3,000 174,485 2,000 155 2,000 3,500 Acrosal Parking 3,000 174,485 3,000 18,000 3,500		4.335	4.587	(252)	5.004	5.000
Aircoal Princing Lesses 17A7781 174,585 (697) 190,700 200,000 Terminal Rent 24,259 236,600 (4,350) 31,200 25,900 Advertising 1845 1,000 (155) 1,000 1,000 Advertising 1846 1,000 (155) 1,000 1,000 ACC levius 1847 1,000 (155) 1,000 1,000 ACC levius 1847 1,000 (155) 1,000 1,000 ACC levius 1848 1,000 (155) 1,000 1,000 ACC levius 1849 1,000 (155) 1,000 1,000 ACC						250,000
Leases		2,175	2,000		2,000	2,500
Terminal Rent   24,250   28,400   (4,350)   32,200   26,900   26	Aircraft Parking		-		-	3,500
Advertissing 946 1,000 (155) 1,000 1						200,000
Field Commission  3.955 3,250 705 4,000 4,000 Chler Initiative  5,277 5,978 (683) 6,140 6,000 Chler Initiative  1.728 0,000 (4,922) 7,280 2,000 Total operating revenue  ### 453,808 469,600 (6,839) 511,294 905,501  ### Total operating revenue  ### 453,808 469,600 (6,839) 511,294 905,501  ### Total operating revenue  ### 453,808 469,600 (6,839) 511,294 905,501  ### Total operating revenue  ### 453,808 469,600 (6,839) 511,294 905,501  ### Total operating revenue  ### 453,808 469,600 (6,839) 511,294 905,501  ### Total operating revenue  ### 453,808 469,600 (6,839) 511,294 905,501  ### Total operating revenue  ### 453,808 469,600 (6,839) 511,294 905,501  ### 150,000 1 185,100  ### 150,						
Hay Sales						
Chies   Incomes   5,297   5,578   (681)   6,140   6,000     Interest   1,728   0,800   (4,922)   7,280   2,000     Total operating revenue   463,005   468,640   (5,639)   511,284   505,501     Expenditure   Employee Spanses   191,045   138,450   (13,186)     Employee Spanses   191,045   13,000   (1,025)   1,000   167     Training & associated costs   1,175   3,000   (1,025)   1,000   167     Training & associated costs   1,175   3,000   (1,025)   1,000   167     Management and Administration Expenses   1,176   1,269   12,594   12,594     Management and Administration Expenses   1,176   1,000   1,000   1,000   1,000     Management and Administration Expenses   1,176   1,000   1,000   1,000   1,000   1,000   1,000     Management and Administration Expenses   1,176   1,000   1			3,290	1.00	4,000	
Inferred   1,726			5,978		6.140	4,600 6,000
Testal operating revenue		-,	-,	()		-,
Employee Expenses		-,				2,000
Employee Expenses  (Insplayee superses)  (In	Total operating revenue	463,005	468,640	(5,635)	511,204	505,500
Stroptoyee superness	Expenditure					
ACC livries			100 450	data essert.	150.000	185 188
Training & associated costs						
Management and Administration Expenses						
Accountancy & Business Services - Taupo District Council 11,488 11,482 4 12,594 12,506 CAA Audit fees - 300 300 300 1300 CAC Audit fees - 300 300 300 300 Directors fees and appearses - 2,000 2,000 2,000 Directors fees and appearses - 2,000 2,000 2,000 Directors fees and appearses - 2,000 2,000 2,000 Administration 33,768 37,632 3,864 40,072 37,660  Other Operating Expenditure  Clearning 16,960 17,280 1,370 18,700 17,460 Chering 409 - 4,009 - 4,009 - 5,000 Eicher Lamment 72 - 7,000 1,000	Framing & seasonated costs					167,000
Accountancy & Business Services - Taupo District Council 11,488 11,482 4 12,594 12,506 CAA Audit fees - 300 300 300 1300 CAC Audit fees - 300 300 300 300 Directors fees and appearses - 2,000 2,000 2,000 Directors fees and appearses - 2,000 2,000 2,000 Directors fees and appearses - 2,000 2,000 2,000 Administration 33,768 37,632 3,864 40,072 37,660  Other Operating Expenditure  Clearning 16,960 17,280 1,370 18,700 17,460 Chering 409 - 4,009 - 4,009 - 5,000 Eicher Lamment 72 - 7,000 1,000						
Aucht Revs - Aucht NZ Takestern - 18		44.484	44.400		10.101	45.044
CAA Audit fees		201000				
Tavalencia   Pervaluation   Perval		71,785				13,500
Directors fees and expenses   2,000   2,000   2,000   2,000   2,000   33,768   37,682   3,864   40,072   37,664   40,072   40,0		7 110				7.000
Baid and deutethis   33   - (33)   - (34)   -		7,110				7,000
Administration   3.389   2.009   (770)   2.886   4.0072   37,664		33	2,440		2,040	100
Other Operating Expenditure   Cleaning   16,980   17,280   1,270   18,700   17,400   Advertising   16,980   17,280   1,270   18,700   17,400   Advertising   1,080   1,270   18,700   17,400		3,599	2.629		2.888	4,000
Cleaning					40,072	37,600
Cleaning	00.000					
Advertising		46.000	47.080	s 170	40 700	17.400
Catering   499   . (499)   . (598)   . 598		10,860	11,200	Lerv	18,700	17,400
Entertainment		400		(409)		500
Telecomennications 1,890 1,890 1,890 1,890 1,890 1,800		78				100
Travel			1,680		1,800	2,000
Contractors         3,456         4,100         404         4,500         4,000           Consultants fees         8,308         -         (8,366)         -         8,400           Equipment hire         23,497         15,818         (12,649)         17,298         31,000           Ground maintenance - Ainside         0,005         2,336         (8,729)         8,000         9,000           Ground maintenance - Other         8,898         12,890         4,692         8,200         10,000           Building maintenance         3,298         6,750         3,454         7,000         5,000           Building maintenance         7,800         3,268         6,750         3,454         7,000         5,000           Schware maintenance         18,5         2,700         2,565         3,000         1,000           Rusding maintenance         3,870         1,500         (2,370)         1,500         4,300         0,000           Schware Userses         31,70         1,500         (2,370)         1,500         1,500         1,500         1,500         1,500         1,500         1,500         1,500         1,500         1,500         1,500         1,500         1,500         1,500         1,500<	WIFE cests	1,990	1,660	(340)	1,800	2,500
Consultants fees	Travel	2,956	4,000			2,956
Electricity			4,150		4,500	4,000
Equipment hire   28,487   15,818   (12,649)   17,238   31,000   1,00			,			
Ground maintenance - Almide						
Second maintenance						
Rumway maintervance   3,296   6,750   3,454   7,000   5,000						
Building maintenance         7,830         3,865         (4,154)         4,900         9,005           Software maintenance         185         2,760         2,565         3,000         1,000           Roading maintenance         3,870         1,500         (2,370)         1,500         4,000           Roading maintenance         343         7,041         6,698         8,500         1,000           Chibr maintenance         930         2,282         1,889         3,480         1,580           Software Licences         11,720         7,785         (3,985)         8,460         13,000           Aerodome Impactions & Bird Control         8,970         9,128         352         10,176         30,17           Rules         12,746         14,068         1,322         14,696         12,74         14,068         1,322         14,696         12,74           Stationery and supplies         8,941         8,000         2,750         (300)         3,000         3,000         3,000         3,000         3,000         3,000         3,000         3,000         3,000         3,000         3,000         3,000         3,000         3,000         3,000         3,000         3,000         3,000         3,000						
Software maintenance         185         2.760         2.566         3,000         1,000           Roading maintenance         3.870         1.500         (2,370)         1,500         4,000           Roading maintenance         343         7,041         6,698         8,500         1,000           Other maintenance         639         2,828         1,869         3,450         1,500           Seftware Ucencies         11,720         7,785         (3,985)         8,460         13,000           Aerodrome Impactions & Bird Control         8,976         9,128         162         10,176         10,176           Rabes         12,746         14,068         1,322         14,068         12,748           Stabionery and supplies         8,941         8,055         (916)         8,500         9,700           Subscriptions         3,080         2,750         (300)         3,000         3,400           Security         2,250         2,080         (172)         2,228         2,50           Roubbit Disposal         2,210         2,086         (172)         2,228         2,50           Security         1,505         1,855         330         2,000         1,600 <td< td=""><td></td><td></td><td></td><td></td><td></td><td></td></td<>						
Vehick Maintenance         3,870         1,500         (2,370)         1,500         4,000           Roading maintenance         343         7,041         6,498         8,500         1,000           Other maintenance         609         2,288         1,869         3,450         1,500           Software Uceroces         11,720         7,755         (3,955)         6,460         13,000           Aenodrome Inspections & Bird Control         8,970         9,128         152         10,176         10,179           Rubes         12,746         14,068         1,322         14,068         12,744           Stationary and supplies         8,941         8,000         2,750         (310)         3,000         9,701           Stationary and supplies         8,941         8,000         2,750         (310)         3,000         9,701           Rubbish Disposal         2,210         2,08         (172)         2,228         2,550           Security         1,505         1,835         330         2,000         1,600           Vehicle running costs         7,48         2,500         1,842         2,750         1,000           Loss on disposal of intengable ussets         2,670         2,670 <td< td=""><td></td><td></td><td></td><td></td><td></td><td></td></td<>						
Roading maintenance						4,000
Other maintenance         930         2.828         1.889         3.480         1.585           Software Licences         11,720         7,785         (3,985)         6,480         13,000           Aecodrome Inspections & Bird Control         8,976         9,128         352         10,176         10,177           Rubes         12,746         14,068         1,322         14,068         12,746           Subscriptions         3,980         2,750         (310)         3,000         3,460           Rubbish Disposal         2,210         2,08         (172)         2,228         2,58           Rubbish Disposal         1,505         1,885         330         2,000         1,60           Valide running costs         748         2,500         1,842         2,780         1,00           Loss or disposal of intengable assets         2,870         -         (2,670)         -         2,67           Total operating expenditure         167,633         183,160         (13,883)         166,446         185,61           Operating surplus/(definit) before depreciation & taxation         169,801         136,299         (80,48)         150,486         115,083						1,000
Software Licenses	Other maintenance					1,500
Rubes   12,746		11,720	7.765	(3,965)	8,460	13,000
Stabinery and supplies   8,941   8,025   (916)   8,500   9,700   1,5						10,176
Subscriptions   3,000   2,750   (330)   3,000   3,401						12,746
Insurance						9,700
Rubbish Disposal         2,210         2,086         (172)         2,226         2,500           Security         1,505         1,835         330         2,000         1,000           Unbidge running costs         748         2,500         1,822         2,750         1,000           Loss on disposal of intengable assets         2,670         . (2,670)         . (2,670)         . 2,670           Total operating expenditure         167,633         163,169         (13,683)         166,446         185,611           Operating surplus/(deficit) before depreciation & taxation         168,801         135,299         (30,648)         150,486         115,081           Depreciation         250,813         249,630         (7,183)         271,878         279,604           266,813         249,630         (7,183)         271,878         279,604						
Security						
Vehicle running costs         748         2.560         1.842         2.750         1.00           Loss on disposal of intengable assets         2,870         - (2,670)         - (2,670)         - 2,670           Total operating expenditure         167,633         163,160         (13,883)         166,446         188,811           Operating surplus/(deficit) before depreciation & taxation         168,901         136,299         (80,048)         150,486         115,083           Depreciation & Amortisation         250,813         249,630         (7,183)         271,878         279,680           250,813         249,630         (7,183)         271,878         279,680						
Loss on disposal of intengable assets 2,670 . (2,670) . 2,670  Total operating expenditure 167,633 163,160 (13,883) 166,446 185,611  Operating surplus/(deficit) before depreciation & taxation 168,801 135,299 (30,648) 150,486 115,681  Depreciation & Amortisation  Depreciation 250,813 249,630 (7,183) 271,878 279,604						
Operating surplus/(deficit) before depreciation & taxation         169,801         136,299         (30,048)         150,486         115,081           Depreciation & Amortisation         250,813         249,630         (7,183)         271,878         279,604           266,813         249,630         (7,183)         271,878         279,604			2,300		2,730	2,670
Depreciation & Amortisation Oppreciation 250,813 249,630 (7,183) 271,878 279,600 296,813 249,630 (7,183) 271,878 279,600	Total operating expenditure	167,033	153,150	(13,883)	166,446	185,817
Depreciation & Amortisation Oppreciation 250,813 249,630 (7,183) 271,878 279,600 296,813 249,630 (7,183) 271,878 279,600	Operating surplus/(deficit) before depreciation & taxation	109,901	135,299	(30,048)	150,486	115,083
Depreciation 256,813 249,630 (7,183) 271,878 <b>279,600</b> 256,813 249,630 (7,183) 271,878 279,600				11		
		250,613	249,630	(7,183)	271,878	279,600
Operating surplus-(deficit) before taxation (147,912) (114,331) (37,231) (121,292) [164,617		256,813	249,630	(7,183)	271,878	279,600
	Operating surplus (deficit) before taxation	(147,912)	(114,331)	(37,231)	(121,392)	(164,517)

items Capitalised in this period

Items Capitalised this financial year Ramp area around new fuel pumps Cabinet for Server

### Statement of Financial Performance for the period ending 31 May 2017

	January Actual	February Actual	March Actual	April Actual	May Actual	YTD Actual
Income						\$
Landing charges	31,542	18,544	25,264	22,751	21,073	243.177
Leases	15.816	15.816	15.816	15,816	15.816	173,978
Terminal Rent	2,205	2,205	2,205	2,205	2,205	24,250
Other income	50	952	2,241	169	635	5.296
Interest	136	124	142	96	115	1.728
Total operating revenue	49,397	41,082	47,715	41,265	39,844	463,004
Expenditure						
Employee Expenses						
Employee expenses	10,605	13,040	11,115	13,035	19,207	152,128
Training & associated costs						1,176
	10,605	13,049	11,115	13,035	19,207	153,303
Management and Administration Expenses						
Accountancy & Business Services - Taupo District Council	1,042	1,042	1.042	1,042	1,042	11,458
Audt fees - Audit NZ	991	991	991	991	991	11,765
CAA Audit fees	T T		r			
Taxation / Revaluation Fees	~				463	7,113
Directors fees and expenses					-	
Bad and doubtful debts			33			33
Administration		288	094	193	108	3.309
	2,088	2,301	2,760	2,226	2,602	33,768
Other Operating Expenditure						
Cleaning	1,376	1,368	1,376	1,375	1,812	16,979
Telecommunications	155	149	140	136	140	1,689
WIFI costs	181	181	181	181	181	1,990
Travel Contractors	443	289	383	340	240	3.465
Consultants fees	440	200	2,827	-540	2,330	8,355
Electricity	592	1.000	141	900	1.525	11.084
Equipment hire	2,264	3.121	2.497	2,571	2.502	28.467
Ground maintenance - Other	538	862	1,521	974	400	8,008
Building maintenance	250	1,075	478	485	1,298	7,830
Other maintenance		178		420		1.202
Software Licences	1.032	1,011	1,002	1.074	1.422	11,720
Aerodrome Inspections 5. Bird Control	428	560	1,038	1,028	620	8,976
Rubes		3.012			3,012	12,748
Stationery and supplies:	(9)	598	1,596	1.089	354	0.941
Subscriptions	251	433	400	248	254	3,080
Insurance	665	992	655	634	655	6,836
Security	85	85	65	85		1,505
Vehicle running costs	14	(1,606)	57	40	80	748
Total operating expenditure	9,610	14,785	16,909	15,824	19,003	167,032
Operating surplus (deficit) before depreciation & taxation	27,694	10,946	16,931	10,180	(968)	108,901
Depreciation & Amortisation Depreciation	23,809	21,575	23,873	22,107	23,669	256,813
	23,899	21,575	23,873	22,107	23,669	256,813
Operating surplus (deficit) before taxation	3,795	(10,629)	(6,942)	(11,927)	(24,637)	(147,912)

#### Balance Sheet as at 31 May 2017

•		Full Yr
	31/05/2017	30/06/2016
Equity	\$	\$
Equity Interest of Joint Venture Partners	4,071,587	4,071,587
Appropriation Accounts	2,178,000	2,325,910
Asset Revaluation Reserves	3,971,980	3,971,980
	-,,	-,
Total Equity	10,221,567	10,369,477
Assets		
Current Assets		
Cash & Cash Equivalents	523,231	472,067
Trade & Other Receivables	51,799	54,632
Total current assets	575,030	526,699
Non-Current Assets		
Intangible Assets	4,264	2,670
Property, Plant and Equipment	10,731,941	10,914,530
Total non-current assets	10,736,205	10,917,200
Total Assets	11,311,235	11,443,899
Total Assets	11,511,255	11,115,055
Liabilities		
Current Liabilities		
Trade & Other Payables	78,429	61,228
Income in Advance	25,742	25,937
Employee Entitlements	33,317	34,135
Total current liabilities	137,488	121,300
Non-Current Liabilities		
Employee Entitlements	44	942
Deferred Tax Liability	952,180	952,180
Total non-current liabilities	952,180	953,122
Tabal Liabilities	1 000 550	1.074.422
Total Liabilities	1,089,668	1,074,422
Net Assets	10,221,567	10,369,477