

# ATTACHMENTS

## Taupō Airport Authority Committee Meeting

5 August 2019

### **Table of Contents**

| 3.1 | Taupō Airport Au | thority Committee Meeting - 24 June 2019                                      |    |
|-----|------------------|---|----|
|     | Attachment 1     | Taupō Airport Authority Committee Meeting Minutes - 24 June 2019              | 3  |
|     | Attachment 2     | Taupō Airport Authority Committee Confidential Meeting Minutes - 24 June 2019 | 7  |
| 4.1 | Taupō Airport Au | thority Monthly Financial Report - May 2019                                   |    |
|     | Attachment 1     | Balance Sheet - May 2019 (A2521261)   | 8  |
|     | Attachment 2     | Cashflow Statement - May 2019 (A2521262)                                      | 9  |
|     | Attachment 3     | Profit & Loss Statement - May 2019 (A2521264)                                 | 10 |
| 4.4 | General Manage   | r's Operations Report   |    |
|     | Attachment 1     | TAA General Manager's Report - July 2019 (A251982)                            | 11 |

24 June 2019

#### TAUPŌ DISTRICT COUNCIL MINUTES OF THE TAUPŌ AIRPORT AUTHORITY COMMITTEE MEETING HELD AT THE TAUPŌ AIRPORT, ANZAC MEMORIAL DRIVE, TAUPŌ ON MONDAY, 24 JUNE 2019 AT 10.30AM

| PRESENT:          | Mr Chris Johnston (in the Chair), Mr John Funnell, Mayor David Trewavas  |
|-------------------|--|
| IN ATTENDANCE:    | Head of Economic Development & Business Transformation, Head of Democracy,<br>Governance & Venues, Acting General Manager -Taupō Airport, Airport Safety<br>Manager, Economic Relationship Manager, Financial Accountants - F Birkbeck and<br>R Hancock, Democratic Services Support Officer |
| MEDIA AND PUBLIC: | Nil  |

#### 1 APOLOGIES

#### TAA201906/01 RESOLUTION

Moved: Mr Chris Johnston Seconded: Mayor David Trewavas

That the apologies received from Crs Rosanne Jollands and Christine Rankin be accepted.

CARRIED

#### 2 CONFLICTS OF INTEREST

During item 4.3, discussions ensued regarding the Memorandum of Understanding (MOU) agreements. Upon it becoming apparent that MOUs were the topic being discussed, Mr John Funnell interjected and declared a conflict of interest noting that he would abstain from those discussions.

#### 3 CONFIRMATION OF MINUTES

#### 3.1 TAUPO AIRPORT AUTHORITY COMMITTEE MEETING - 13 MAY 2019

Minutes of a meeting of the Taupō Airport Authority Committee held on Monday, 13 May 2019 had been circulated (A2501523).

#### TAA201906/02 RESOLUTION

Moved: Mr John Funnell Seconded: Mr Chris Johnston

That the minutes of the Taupō Airport Authority Committee meeting held on Monday 13 May 2019 be confirmed as a true and correct record.

CARRIED

#### 4 REPORTS

#### 4.1 TAUPŌ AIRPORT AUTHORITY MONTHLY FINANCIAL REPORT - APRIL 2019

Financial accountant Fiona Birkbeck introduced fellow colleague Mrs Rachel Hancock to the committee. Mrs Hancock was also a financial accountant for Taupō District Council, and would assume Ms Birkbeck's duties with respect to the TAA while she was on leave.

24 June 2019

She then highlighted key points of the report:

- The consultant's fees of \$103K (comprising \$98K Airbiz fees and \$5K for seismic testing work) was substantially more than what was set aside in the Statement of Intent (SOI) however, the committee was fully aware of this.
- The negative cashflow amount of \$16K year-to-date (YTD) was the first cash operating deficit in a long time however, the business was fully solvent.
- The maintenance overspend was mostly attributed to streetlighting.
- The airport road was a private road and therefore did not quality for Council funding.

#### TAA201906/03 RESOLUTION

Moved: Mr John Funnell Seconded: Mr Chris Johnston

That the Taupō Airport Authority Committee receives the monthly financial report for month ending 30 April, 2019.

CARRIED

#### 4.2 UPDATE ON TAUPO AIRPORT DEVELOPMENT

The Economic Relationship Manager provided an update regarding a meeting with Air New Zealand (Air NZ) to discuss proposed airport developments and the feedback received was largely positive.

The following comments were noted during questions, answers, and related discussion:

- Air NZ had agreed there was need for investment.
- Finance manager Neil Ward was working with the consultants and Air NZ around adjusting the initial quantum of investment scope.
- An update from Airbiz was expected today. Once that information was received, the Provincial Growth Fund (PGF) application would be expedited to the Ministry of Transport (MoT).
- Feedback from a conversation with Fletcher Tabuteau, Under Secretary for regional development was very positive.
- The Chair noted that Hon. Kelvin Davis, Minister for tourism relations, had taken time out of his busy schedule when in Taupō recently to call into the airport. Mr Davis had asked some really good questions. He also waited for an incoming flight from Auckland while there so he could observe congestion points first-hand.
- Expected an increase in domestic air travel with the introduction of electric aeroplanes.
- In addition to expanding the terminal size and apron, the PGF application would also include budget for some initial minor modifications to the carpark. A complete overhaul would be done at such time further funding was secured.
- The Economic Relationship Manager and Head of Economic Development & Business Transformation would meet with Air NZ and Ministry of Business, Innovation and Employment (MBIE) in Wellington on July 4, and also Sounds Air managing director Andrew Crawford.

#### TAA201906/04 RESOLUTION

Moved: Mayor David Trewavas Seconded: Mr Chris Johnston

That the Taupō Airport Authority Committee receives the Economic Relationship Manager's update on the Taupō Airport development.

CARRIED

24 June 2019

#### 4.3 GENERAL MANAGER'S OPERATIONS REPORT

The Acting General Manager – Taupō Airport went through the operations report and highlighted key points and answered member questions.

- The Part 139 recertification audit was completed on June 17 and no findings were noted. The auditors
  were satisfied with overall standard of working procedures and practices, operating manuals etc.
- General discussions ensued in relation to the Memorandum of Understanding (MOU) agreement. The Safety Manager would attend an MOU training day in early July to expand understanding on how other parties operate. Following that, he would finalise the MOUs and put out to the group of lessees for signing. If the parties did not sign, this could place the Taupō Airport Authority in a significant risk position in which case other conditions may need to be imposed.
- The Safety Manager commented that there had been some conflicts with training aircraft carrying out an early right hand turn through the parachute drop zones (PDZs) which created conflict with parachute operations. This was later resolved with the training organisation to ensure there would not be a repeat of this occurrence.
- Landing charges review was due this year. Wanted SLAs to form part of leases going forward which would put more responsibility on the lessee. The Head of Economic Development & Business Transformation noted that he would also discuss with MoT when in Wellington next month.

#### TAA201906/05 RESOLUTION

Moved: Mr Chris Johnston Seconded: Mayor David Trewavas

That the Taupō Airport Authority Committee receives the General Manager's Operations Report as presented on June 24, 2019.

CARRIED

#### 4.4 SAFETY MANAGEMENT SYSTEM (SMS) UPDATE

The Airport Safety Manager noted there was nothing new to report and gave a brief update on the wild pigs. Traps were used initially but were ineffective. Subsequently a local contractor – who also had a good understanding of aviation practices - had been engaged to shoot the pigs. A total of 21 pigs had been shot recently with no further sightings close to the runway since.

#### TAA201906/06 RESOLUTION

Moved: Mr John Funnell Seconded: Mr Chris Johnston

That the Taupō Airport Authority Committee receives the update on the Safety Management System.

CARRIED

#### 4.5 HEALTH AND SAFETY UPDATE

There were no further reports in addition to those matters already discussed previously.

#### TAA201906/07 RESOLUTION

Moved: Mr Chris Johnston Seconded: Mr John Funnell

That the Taupō Airport Authority Committee receives the information relating to health and safety.

CARRIED

24 June 2019

#### 5 CONFIDENTIAL BUSINESS

#### TAA201906/08 RESOLUTION

Moved: Mayor David Trewavas Seconded: Mr Chris Johnston

#### **RESOLUTION TO EXCLUDE THE PUBLIC**

I move that the public be excluded from the following parts of the proceedings of this meeting.

The general subject of each matter to be considered while the public is excluded, the reason for passing this resolution in relation to each matter, and the specific grounds under section 48[1] of the local government official information and meetings act 1987 for the passing of this resolution are as follows:

| General subject of each matter to be considered   | Reason for passing this<br>resolution in relation to each<br>matter   | Ground(s) under Section 48(1)<br>for the passing of this<br>resolution  |
|---|---|---|
| Agenda Item No: 5.1<br>Confirmation of Confidential<br>Portion of Taupō Airport Authority<br>Committee Minutes - 13 May<br>2019 | Section 7(2)(d) - the withholding<br>of the information is necessary to<br>avoid prejudice to measures<br>protecting the health or safety of<br>members of the public | Section 48(1)(a)(i)- the public<br>conduct of the relevant part of the<br>proceedings of the meeting would<br>be likely to result in the disclosure<br>of information for which good<br>reason for withholding would exist<br>under section 7 |
| Agenda Item No: 5.2<br>Receipt of Unconfirmed Minutes:<br>Taupō Airport & Operational<br>Safety Committee - May 7, 2019         | Section 7(2)(d) - the withholding<br>of the information is necessary to<br>avoid prejudice to measures<br>protecting the health or safety of<br>members of the public | Section 48(1)(a)(i)- the public<br>conduct of the relevant part of the<br>proceedings of the meeting would<br>be likely to result in the disclosure<br>of information for which good<br>reason for withholding would exist<br>under section 7 |

I also move that *[name of person or persons]* be permitted to remain at this meeting, after the public has been excluded, because of their knowledge of *[specify]*. This knowledge, which will be of assistance in relation to the matter to be discussed, is relevant to that matter because *[specify]*.

#### CARRIED

#### The Meeting closed at 10.52am.

.....

The minutes of this meeting were confirmed at the Taupō Airport Authority Committee Meeting held on 5 August 2019.

#### CHAIRPERSON

#### TAUPŌ DISTRICT COUNCIL MINUTES OF THE CONFIDENTIAL TAUPŌ AIRPORT AUTHORITY COMMITTEE MEETING HELD AT THE TAUPŌ AIRPORT, ANZAC MEMORIAL DRIVE, TAUPŌ ON MONDAY, 24 JUNE 2019 AT 10.30AM

 PRESENT:
 Mr Chris Johnston (in the Chair), Mr John Funnell, Mayor David Trewavas

 IN ATTENDANCE:
 Head of Economic Development & Business Transformation, Head of Democracy, Governance & Venues, Acting General Manager -Taupō Airport, Airport Safety Manager, Economic Relationship Manager, Financial Accountants - F Birkbeck and R Hancock, Democratic Services Support Officer

 MEDIA AND PUBLIC:
 Nil

.Crs Rosanne Jollands and Christine Rankin were not present at the meeting.

1 CONFIDENTIAL BUSINESS

#### 5.1 CONFIRMATION OF CONFIDENTIAL PORTION OF TAUPŌ AIRPORT AUTHORITY COMMITTEE MINUTES - 13 MAY 2019

#### TAA201906/C01 RESOLUTION

Moved: Mr John Funnell Seconded: Mr Chris Johnston

That the confidential portion of minutes of the Taupō Airport Authority Committee meeting held on Monday 13 May 2019 be confirmed as a true and correct record.

CARRIED

#### 5.2 RECEIPT OF UNCONFIRMED MINUTES: TAUPŌ AIRPORT & OPERATIONAL SAFETY COMMITTEE - MAY 7, 2019

#### TAA201906/C02 RESOLUTION

Moved: Mr Chris Johnston Seconded: Mr John Funnell

That the Taupō Airport Authority Committee receives the unconfirmed minutes of the Taupō Airport Operational and Safety Committee meeting held on Tuesday, May 7, 2019.

CARRIED

The meeting closed at 10.52.

The minutes of this meeting were confirmed at the Confidential Taupō Airport Authority Committee Meeting held on 5 August 2019.

CHAIRPERSON

#### Balance Sheet *as at 31 May 2019*

| uo ut 02 may 2020                                      |                          | Full Yr                  |
|--|--------------------------|--------------------------|
|  | 31/05/2019               | 30/06/2018               |
| Equity   | \$                       | \$                       |
| Equity Interest of Joint Venture Partners              | 4,071,587                | 4,071,585                |
| Appropriation Accounts                                 | 1,808,965                | 2,057,635                |
| Asset Revaluation Reserves                             | 4,432,171                | 4,432,167                |
|  | ., ,                     | , ,                      |
| Total Equity   | 10,312,723               | 10,561,387               |
| Assets   |                          |                          |
| Current Assets   |                          |                          |
| Cash & Cash Equivalents                                | 261,356                  | 266,432                  |
| Other Financial Assets                                 | -                        | -                        |
| Trade Debtors  | 40,672                   | 64,441                   |
| Other Receivables                                      | 7,071                    | 4,974                    |
| Provision for income tax                               | -                        | -                        |
| Total current assets                                   | 309,099                  | 335,847                  |
| Non-Current Assets                                     | 1.002                    | 2.046                    |
| Intangible Assets                                      | 1,993                    | 2,946                    |
| Property, Plant and Equipment Total non-current assets | 11,191,464<br>11,193,457 | 11,394,500<br>11,397,446 |
| Total non-current assets                               | 11,195,457               | 11,397,440               |
| Total Assets   | 11,502,556               | 11,733,293               |
|  | 11,502,550               | 11,755,255               |
| Liabilities  |                          |                          |
| Current Liabilities                                    |                          |                          |
| Trade Payables   | 108,121                  | 33,981                   |
| Other Payables   | 14,155                   | 23,912                   |
| Income in Advance                                      | 25,503                   | 46,591                   |
| Employee Entitlements                                  | 16,489                   | 41,857                   |
| Total current liabilities                              | 164,268                  | 146,341                  |
| Non-Current Liabilities                                |                          |                          |
| Borrowings   | -                        | -                        |
| Employee Entitlements                                  | 1,484                    | 1,484                    |
| Deferred Tax Liability                                 | 1,024,081                | 1,024,081                |
| Total non-current liabilities                          | 1,025,565                | 1,025,565                |
| Total Liabilities                                      | 1,189,833                | 1,171,906                |
| Net Assets   | 10,312,723               | 10,561,387               |
|  |                          |                          |

#### Cashflow Statement for the period ended 31 May 2019

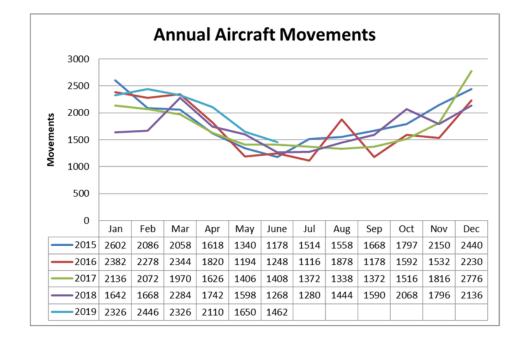
| Cashflows from operating activities   | YTD Actual<br>31/05/19<br>\$                        | Actual<br>30/06/18<br>\$                         |
|---|---|--|
| Cash was provided from:<br>Receipts from customers<br>Interest received<br>Other income   | 500,258<br>230                                      | 503,203<br>289                                   |
| Payments to suppliers   | (330,954)   | (276,928)  |
| Interest paid<br>Payments to employees<br>Net GST refunded / (paid)<br><b>Net Cashflows from Operating Activities</b>   | -<br>(191,508)<br>26,038<br><b>4,064</b>            | (166,634)<br>12,721<br><b>72,651</b>             |
| Cashflows from Investing Activities<br>Proceeds from sale of property, plant & equipment<br>Purchase of property, plant & equipment<br>Net Cashflows from Investing Activities  | (9,147)<br>(9,147)                                  | (255,700)<br>(121,318)                           |
| Net Increase (decrease) in cash held<br>Add Cash at start of year<br><b>Cash &amp; cash equivalents at end of period</b>  | (5,083)<br>266,429<br><b>261,346</b>                | (183,049)<br>449,478<br><b>266,429</b>           |
| Consisting of:<br>Cash and bank<br>Call deposits<br>Cash at end of period   | 1,709<br>259,637<br><b>261,346</b>                  | 3,620<br>262,809<br><b>266,429</b>               |
| <b>Reconciliation of Net Surplus to Net cash Inflow from</b><br>Net surplus(deficit)  |   | ctivities<br>(139,605)                           |
| Adjustments for non-cash items<br>Bad/Doubtful Debts<br>Gain on sale of fixed assets<br>Loss on sale of fixed assets<br>Depreciation  | -<br>-<br>16<br>213,120                             | -<br>-<br>4<br>248,404                           |
| Changes in Working Capital<br>(Increase) decrease in accounts receivable & other receival<br>Increase (decrease) in accounts payable & accruals<br>Increase (decrease) in income in advance<br>Increase (decrease) in employee entitlements<br>Non-operating changes in working capital<br>Increase (decrease) in Capital Creditors | 21,672<br>64,385<br>(21,088)<br>(25,368)<br>252,737 | 3,106<br>(41,689)<br>(2,530)<br>4,961<br>212,256 |

| 4,064 | 72,651 |
|-------|--------|
|       | 4,064  |

#### Statement of Financial Performance for the period ending 31 May 2019

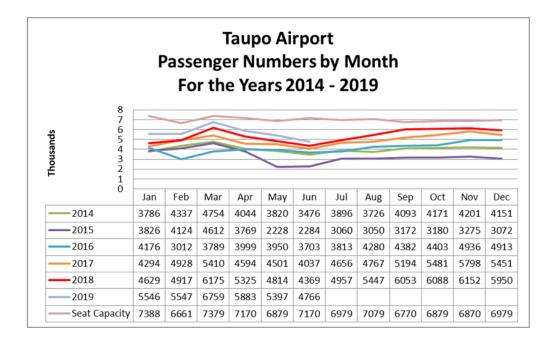
| tor the period chang of may 2010  |                              | raapo mipo                   | it mutifolity      |   |
|---|------------------------------|------------------------------|--------------------|---|
| Income  | YTD Actual<br>31/05/19<br>\$ | YTD Budget<br>31/05/19<br>\$ | YTD Variance<br>\$ | Full Year<br>Budget (as<br>per SOI)<br>30/06/19<br>\$ |
| Landing charges - Bulk  | 4,639                        | 4,730                        | (91)               | 4,730   |
| Landing charges - General Aviation  | 264,163                      | 286,878                      | (22,715)           | 286,878   |
| Landing charges - Charters  | 167                          | 500                          | (333)              | 500   |
| Aircraft Parking  | 1,450                        | 1,500                        | (50)               | 1,500   |
| Leases  | 172,580                      | 193,990                      | (21,410)           | 193,990   |
| Terminal Rent   | 24,159                       | 27,057                       | (2,898)            | 27,057  |
| Advertising<br>Fuel Commission  | 972<br>4,407                 | 511<br>4,084                 | 461<br>323         | 511<br>4,084  |
| Hay Sales   | 2,210                        | 2,042                        | 168                | 2,042   |
| Other income  | 1,742                        | 2,000                        | (258)              | 2,000   |
| Interest  | 230                          | 408                          | (178)              | 408   |
| Total operating revenue   | 476,719                      | 523,700                      | (46,981)           | 523,700   |
| Expenditure   |                              |                              | (10,001)           |   |
| Expenditure<br>Employee Expenses  |                              |                              |                    |   |
| Employee expenses   | 164,718                      | 168,000                      | 3,282              | 168,000   |
| ACC levies  | -                            | 360                          | 360                | 360   |
| Training & associated costs   | 1,424                        | 3,000                        | 1,576              | 3,000   |
|   | 166,142                      | 171,360                      | 5,218              | 171,360   |
| Management and Administration Expenses  | 11,458                       | 12,504                       | 1,046              | 12,504  |
| Accountancy & Business Services - Taupo District Council<br>Audit fees - Audit NZ | 11,458                       | 12,504                       | 1,046              | 12,504  |
| CAA Audit fees  | 5.310                        | 13,800                       | (5,310)            | 13,800  |
| Taxation / Revaluation Fees   | 7,100                        | 8,000                        | 900                | 8,000   |
| Directors fees and expenses   | -                            | 2,000                        | 2,000              | 2,000   |
| Bad and doubtful debts  | -                            | -                            | -                  | -   |
| Administration  | 1,509<br>38,121              | 3,978<br>40,382              | 2,469              | 3,978<br>40,382                                       |
|   | 30,121                       | 40,382                       | 2,261              | 40,382  |
| Other Operating Expenditure   |                              |                              |                    |   |
| Cleaning  | 17,155                       | 17,428                       | 273                | 17,428  |
| Advertising<br>Catering   | 366                          | 400                          | 34                 | 400   |
| Grants/Donations  | 500                          | 400                          | (500)              | 400   |
| Entertainment   | -                            | -                            | (500)              | -   |
| Telecommunications  | 2,142                        | 1,956                        | (186)              | 1,956   |
| WIFI costs  | 1,920                        | 2,040                        | 120                | 2,040   |
| Travel  | 4,806                        | 6,000                        | 1,194              | 6,000   |
| Contractors<br>Consultants fees   | 27,204<br>103,480            | 34,500<br>3,000              | 7,296<br>(100,480) | 34,500<br>3,000                                       |
| Legal fees  | 103,460                      | 3,000                        | (100,400)          | 3,000   |
| Electricity   | 12,412                       | 12,468                       | 56                 | 12,468  |
| Equipment hire  | 19,121                       | 17,017                       | (2,104)            | 17,017  |
| Ground maintenance - Airside  | 3,976                        | 4,000                        | 24                 | 4,000   |
| Ground maintenance - Other  | 12,601                       | 10,000                       | (2,601)            | 10,000  |
| Runway maintenance  | 5,436                        | 5,000<br>5,000               | (436)<br>1,194     | 5,000<br>5,000  |
| Building maintenance<br>Software maintenance                                      | 3,806<br>1,335               | 500                          | (835)              | 500   |
| Vehicle Maintenance   | 1,206                        | 2,000                        | 794                | 2.000   |
| Roading maintenance   | 939                          | 4,000                        | 3,061              | 4,000   |
| Other maintenance   | 13,419                       | 1,600                        | (11,819)           | 1,600   |
| Software Licences   | 11,187                       | 12,612                       | 1,425              | 12,612  |
| Aerodrome Inspections & Bird Control  | 13,268                       | 10,180                       | (3,088)            | 10,180  |
| Rates<br>Stationery and supplies  | 15,600<br>9,998              | 12,910<br>8,400              | (2,690)<br>(1,598) | 12,910<br>8,400                                       |
| Subscriptions   | 10,165                       | 3,000                        | (7,165)            | 3,000   |
| Insurance   | 7,590                        | 7,620                        | 30                 | 7,620   |
| Rubbish Disposal  | 2,806                        | 2,280                        | (526)              | 2,280   |
| Security  | 3,397                        | -                            | (3,397)            | -   |
| Vehicle running costs<br>Loss on disposal of intangable assets                    | 2,158<br>16                  | 1,415                        | (743)<br>(16)      | 1,415   |
| Total operating expenditure   | 308,009                      | 185,326                      | (122,683)          | 185,326   |
| Operating surplus/(deficit) before depreciation & taxation                        | (35,553)                     | 126,632                      | (162,185)          | 126,632   |
| Depreciation & Amortisation   |                              |                              |                    |   |
| Depreciation  | 213,120                      | 229,056                      | 15,936             | 226,764   |
|   | 213,120                      | 229,056                      | 15,936             | 226,764   |
| Operating surplus/(deficit) before taxation                                       | (248,673)                    | (102,424)                    | (146,249)          | (100,132)   |
|   |                              |                              |                    |   |

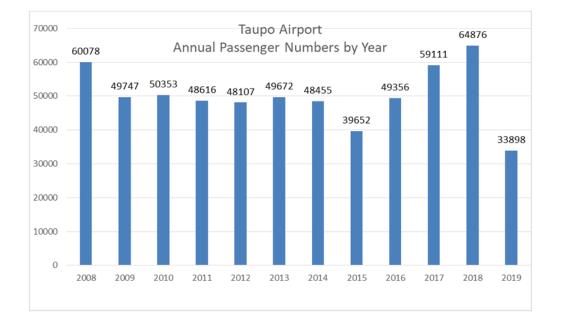
Taupo Airport Authority



#### <u>General Manager's Report – July 2019</u>

| Landing Activity  | Jun-19 | Cumulative<br>year 2019 | Jun-18 | Cumulative<br>year 2018 |
|-------------------|--------|-------------------------|--------|-------------------------|
| Scheduled flights | 216    | 1442                    | 234    | 1440                    |
| Charters          | 0      | 32                      | 2      | 38                      |
| General Aviation  |        |                         |        |                         |
| Helicopters       | 364    | 2950                    | 294    | 2546                    |
| Parachute         | 402    | 4250                    | 340    | 3266                    |
| Private           | 480    | 3634                    | 398    | 2894                    |
| Military          | 0      | 12                      | 0      | 18                      |
| Total Movements   | 1462   | 12320                   | 1268   | 10202                   |





#### General Manager's Report (as submitted on July 16, 2019)

#### **Civil Aviation Part 139 Recertification Audit**

Certification approved and received by the Civil Aviation Authority. Next audit scheduled for July 2023.

#### Memorandum of Understanding

The document is still work in progress.

#### Turangi Airfield

Turangi Aero Club Committee (TAC) requested a meeting with the Taupō Airport Authority (TAA), who manage the airfield on behalf of Taupō District Council (Taupō District Council). Items raised were the lease agreement with TDC, operational works required, and TAC to develop a health and safety policy.

#### Passenger Walkway Lines

Under CAA AC 139-6 passenger walkway lines to be painted on the apron for guidance for Sounds Air Aircraft passengers disembarking and boarding the aircraft.

#### Table Top Exercise

As a mandatory requirement of Safety Management Systems, a table top exercise will be conducted on 25 July 2019. The scenario is based on security screening which was raised by the Civil Aviation Authority (CAA) at the Part 139 recertification audit. The exercise also includes an aircraft incident with the participation of Jeff's Airport Services and local emergency services .

#### **Defence Force Exercise**

TAA have been contacted by the NZ Defence Force who will carry out an exercise in September.

#### **Aircraft and Passenger Movements**

Growth for aircraft and passenger movements continues to rise from the same period last year.

#### Airspace Risk Management

Urgency requested from CAA to approve the Taupō Airspace Review request to remove the overhead joining procedures, as contained in the NZAIP.

Kim Gard Acting Airport Manager – Taupō Airport Authority